GE **Lighting**



T8 Watt-Miser™

Linear Fluorescent Lamps 16W, 32W and 51W

Product information

T8 Watt-Miser[™] lamps are triphosphor fluorescent lamps with 26mm outer diameter for indoor applications. These new lamps offer significant energy savings versus standard T8 linear fluorescent lamps.

Features

T8 Watt-Miser[™] lamps consume up to 10% less energy compared with today's standard T8 lamps, while having 15,000 hours life on standard gear and excellent colour rendering index of CRI 80+. Lamps are optimised for 30°C ambient temperature, offering up to 90lm/W luminous efficacy. The elevated optimum temperature results in additional energy saving versus standard T8 lamps in typical indoor lighting applications.

Standard T8 lamps can be easily replaced with the new T8 Watt-Miser[™] lamps in the existing lighting applications, since new electronic control gears are not required. These new lamps from GE enable even less than 12 months payback time.

GE is committed to fight against climate change. The T8 Watt-MiserTM lamps will contribute to the global effort to reduce CO_2 emission. One lamp can save up to 12.0 kg CO_2 per year. So in addition to the lower energy bill, millions of tons of CO_2 could potentially be saved with this new lamp technology.





Application areas

T8 Watt-Miser[™] lamps are mostly recommended for general indoor applications, such as:

- Retail
- Offices
- Schools
- Commercial

Product range

GE T8 Watt-Miser[™] lamps are available in 3 wattages: 16W, 32W and 51W. The available colour temperatures are:

- 3000K warm white
- 4000K cool white
- 6400K daylight

Compliance

The T8 Watt-Miser[™] linear fluorescent lamps comply with IEC/EN 60061 and IEC/EN 61195.

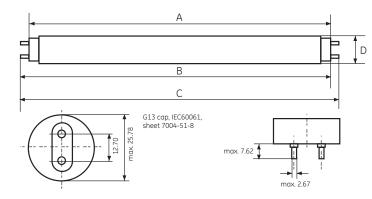


Basic data

Lamp type	16W	32W	51W
General			
Nominal Wattage [W]	16	32	51
Weighted Energy Consumption (kWh/1000h) for 830, 840	20	37	59
Weighted Energy Consumption (kWh/1000h) for 860	20	38	60
Сар	G13	G13	G13
Operation	EM 50Hz	EM 50Hz	EM 50Hz
Cathode	preheated	preheated	preheated
Design Temperature [°C]	30	30	30
Recommended Burning Position	horizontal	horizontal	horizontal
Energy Efficiency Class	A	А	А
Mercury Content [mg]	<3.5	<3.5	<3.5
Ordering Information (sleeved in boxes of 25)			
830 – CCT 3000K – Warm White	73605	96748	73609
840 – CCT 4000K – Cool White	73607	96750	73611
860 – CCT 6400K – Daylight	73608	96747	73613
Electrical and Photometric Characteristics at 25°C	75000	50141	75015
Rated Wattage [W]	16.4	32	51.4
Rated Lamp Voltage [V]	52.5	94	100
1 3			
Rated Lamp Current [A] Operating Frequency [Hz]	0.380	0.450	0.700
	50	50	50
Rated Luminous Flux [lm]	1300	2750	4320
Nominal Luminous Flux [lm]	1300	2750	4320
Rated Luminous Flux for 860 [lm]	1230	2600	4120
Nominal Luminous Flux for 860 [lm]	1230	2600	4120
Rated Efficacy [lm/W]	79.5	86	84
Rated Efficacy for 860 [lm/W]	75	81.5	80
Colour Rendering Index [Ra]	80+	80+	80+
Optical Radiation Safety Class	Exempt	Exempt	Exempt
Electrical and Photometric Characteristics at 30°C			
Rated Wattage [W]	16.6	33	52.3
Rated Lamp Voltage [V]	52.5	94	99
Rated Lamp Current [A]	0.380	0.450	0.700
Rated Luminous Flux [lm]	1320	2930	4600
Nominal Luminous Flux [lm]	1320	2930	4600
Rated Luminous Flux for 860 [lm]	1250	2770	4420
Nominal Luminous Flux for 860 [lm]	1250	2770	4420
Rated Efficacy [lm/W]	79.5	89	88
Rated Efficacy for 860 [lm/W]	75	84	85
Lifetime performance			
Rated Median Life – EM, preheat, 3 Hours Cycle [h]	20,000	20,000	20,000
Median Life – EM 50Hz, preheat, 12 Hours Cycle [h]	23,000	23,000	23,000
Operating Mode for LSF and LLMF Data		· ·	
	EL HF, 3h cycle	EL HF, 3h cycle	EL HF, 3h cycle
Lamp Survival Factor	000/	00%	000/
LSF 2,000 Hours	99%	99%	99%
LSF 4,000 Hours	99%	99%	99%
LSF 8,000 Hours	98%	98%	98%
LSF 16,000 Hours	90%	90%	90%
Lamp Lumen Maintenance		_	
LLMF 2,000 Hours	96%	96%	96%
LLMF 4,000 Hours	92%	92%	92%
LLMF 8,000 Hours	91%	91%	91%
LLMF 16,000 Hours	90%	90%	90%
Service Life – HF, Preheat, 3 Hours Cycle [h]	16,000	16,000	16,000
Service Life – HF, Preheat, 12 Hours Cycle [h]	18,000	18,000	18,000

Note for lamp power and lamp luminous efficacy values: power dissipated by auxiliary equipment (such as reference or commercial ballast) is not included. Lumen maintanence may vary for lamps with colour temperature \geq 5000K

Dimensions

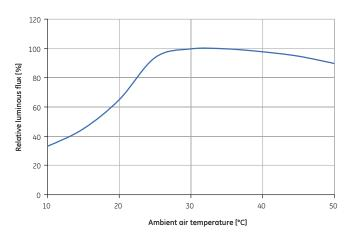


I gran tuno	A Max.	B [mm]		C Max.	D Max.
Lamp type	[mm]	Min.	Max.	[mm]	(mm)
F18/T8 16W Watt-Miser™	589.8	594.5	596.9	604.0	28
F36/T8 32W Watt-Miser™	1199.4	1204.1	1206.5	1213.6	28
F58/T8 51W Watt-Miser™	1500.0	1504.7	1507.1	1514.2	28

Influence of ambient air temperature on light output

Lamp performance parameters, such as luminous output, lamp voltage and power depend on the mercury vapour pressure in the discharge tube. The mercury vapour pressure is affected by the thermal conditions determined by factors such as burning position, air flow, radiating heat sources, etc. T8 Watt-Miser[™] lamps are optimised for 30°C ambient air temperature.

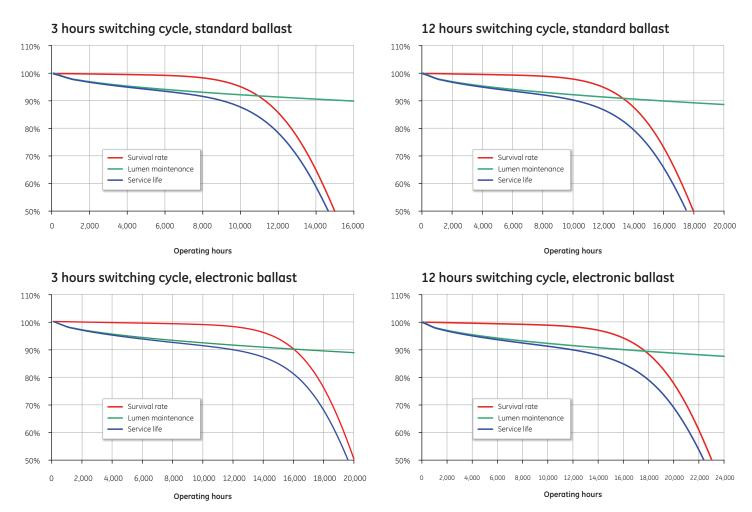
0 17 5 24
10 33
15 45
20 65
25 94
30 100
35 100
40 98
45 95
50 90



Lamp life and lumen maintenance

The quoted lamp life is the "average rated lamp life" which is the average value obtained on a three hour switching cycle (15 minute OFF period following 2 hours 45 minutes running time) using control gear meeting IEC specification. This will be the point in time at which 50% of the lamps originally installed are still operating.

Given this definition, in an installation using T8 Watt-Miser™ lamps and glow starters, 50% of the lamps will still be burning after 15,000 hours; for an installation using suitable pre-heat electronic ballasts the life will increase to 20,000-23,000 hours depending on the switching cycle. Service life curve is defined as the product of the survival rate and the lumen maintenance. The rated value is at 80%.



Operation with electronic control gears

Electronic control gears for T8 lamps that comply with the relevant IEC standards can be considered suitable to operate the T8 Watt-Miser™ lamps. Please note that energy saving compared to the use of standard-wattage T8 lamps can only be achieved with current-controlled ballasts. Power controlled ballasts designed for standard-wattage T8 lamps will force the lamp to operate at elevated power but it will produce more light. It has no negative impact on lamp life. Exact energy saving is application-dependant: may vary by control gear type and luminaire design. List of ballasts tested and approved by GE is available upon request

Recommendation for measuring T8 Watt-Miser™ lamps

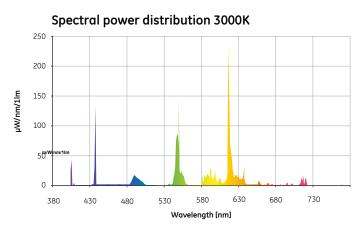
Before measuring the lamps should be seasoned for approximately 100 hours. During testing, the luminous flux of the lamp should be stabilized by operating it at $25 \pm 1^{\circ}$ C for 30 minutes. Please be aware that the precise temperature control is very important, since the lamp lumen output is very sensitive to the temperature variation operating on conventional 50Hz electromagnetic gear. The measured luminous flux may be considered stable if the relative change in light output is less than 0.5% over a 5 minute period.

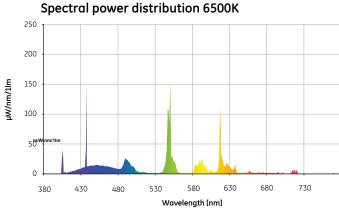
Special product features

To create this premium energy efficient T8 product, new base fill gas has been applied. The fill gas has a beneficial influence on decreasing power and increasing optimum temperature. Lamp warm-up time (i.e. when the lumen output reaches 90% of its maximum) is on average 2 minutes.

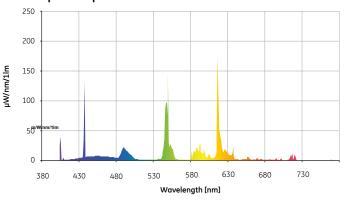
After start-up for a maximum 2 minutes on conventional gear, flickering may be present. On HF electronic ballast moving stripes can appear on the lamp in room temperatures, these effects completely disappear in stationary state of lamp operation. This phenomen directly comes from the application of Xenon, thus their presence on lamp after startup is not a malfunction. Similar products containing Xenon will perform in the same way, this can also have impact on dimming and emergency operation.

Spectral power distribution





Spectral power distribution 4000K



Colour specification according to CIE 1931

CCT	[K]			CRI	
Nominal	Rated	Х	Y	[Ra]	
3000	2940	0.440	0.402	80+	
4000	4040	0.380	0.377	80+	
6400	6400	0.316	0.336	80+	

www.gelighting.com/eu

and General Electric are both registered trademarks of the General Electric Company

GE Lighting is constantly developing and improving its products. For this reason, all product descriptions in this brochure are intended as a general guide, and we may change specifications from time to time in the interest of product development, without prior notification or public announcement. All descriptions in this publication present only general particulars of the goods to which they refer and shall not form part of any contract. Data in this guide has been obtained in controlled experimental conditions. However, GE Lighting cannot accept any liability arising from the reliance on such data to the extent permitted.